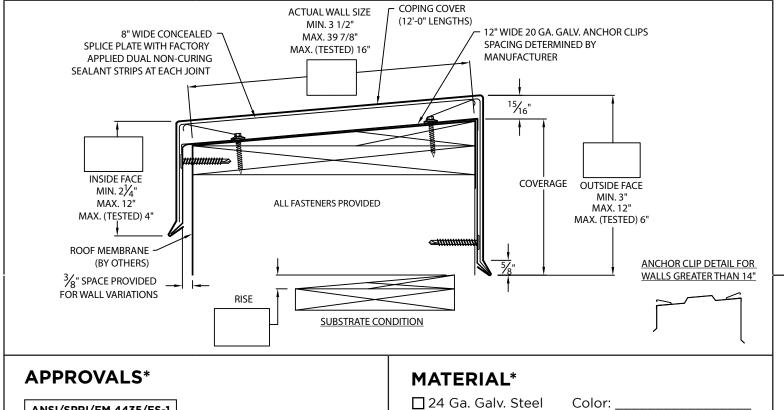


POLYFORZA COPING

EXISTING SLOPE

MIAMI-DADE COUNTY



ANSI/SPRI/FM 4435/ES-1 Test Pressures listed in notes



- 22 Ga. Galv. Steel
- ☐.040" Aluminum
- ☐ .050" Aluminum ☐.063" Aluminum
- ☐ OTHER: _____
- Finish:
- Substrate: (For Top Fasteners)
- □ Wood If substrate is not given, wood fasteners ☐ Masonry will be provided.
 - ☐ Metal

QUANTITIES

Lineal Feet (12'-0" Lengths)

_____ Outside Miter (90°)

Inside Miter (90°)

Right Endcaps

Left Endcaps

Accessory Type*: □ Quicklock (Default) □ Welded (Surcharge)

Right Endwall Flashing (Coping Version)

Left Endwall Flashing (Coping Version)

Right Endwall Flashing (Splice Plate Version)

Left Endwall Flashing (Splice Plate Version)

* NOTES

- Oil canning can occur on larger face heights and wall widths; recommend 22 Ga.,.050" or .063" Aluminum for face height over 8" or wall width over 12".
- 24 Ga. and .040" Aluminum covers available for wall sizes 3.5" to 24" ONLY
- Unless otherwise noted, fabrication of miters and accessories are furnished standard utilizing a non-penetrating quicklock joint, then factory sealed watertight
- Welded accessories require a minimum material thickness of .050" Aluminum
- For non-90 miters, see separate print approval
- Product should be installed per provided installation instructions
- ANSI/SPRI/FM 4435/ES-1 test pressures up to 226 psf (Horizontal) and 391 psf (Vertical)

		ICAT		\sim
PΚ	ľO.	JECT	INE	u

Project Name:	
Architect:	
Roofing Contractor:	

Project Type:

By selecting this box you have verified and confirmed that dimensions, sizes, and qual are correct. All				
products will be installed in strict accordance with	SHT# 1 of 2			

Polyglass	USA,	Inc.

Date:

1111 W. Newport Center Dr. Deerfield Beach, FL 33442 Customer Service: 800-222-9782 Technical Service: 866-794-9659

DATE: 05/31/23

DRN BY:

CKD BY: DWG #: 45011-17234

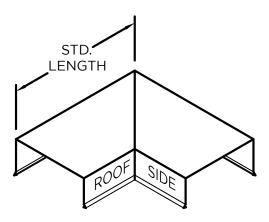


POLYFORZA COPING

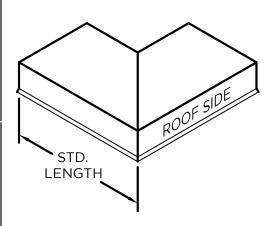
18"

ENDCAP (LEFT HAND SHOWN)

STANDARD ACCESSORIES

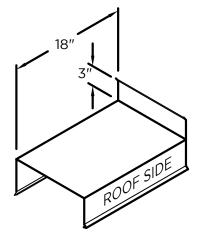


OUTSIDE MITER

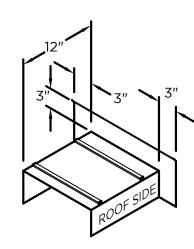


INSIDE MITER

MITER STANDARD LEG LENGTH: WALL SIZE + 9 $\frac{5}{8}$ " = LENGTH



ENDWALL FLASHING
COPING VERSION
(RIGHT HAND SHOWN)



ENDWALL FLASHING
SPLICE PLATE VERSION
(RIGHT HAND SHOWN)
(AVAILABLE ONLY IN
.040" WELDED, PAINTED
TO MATCH COPING)

NOTES

Additional accessories are available including:

- Transition Miters
- Straight Transition Miters
- "T" Miters
- "Z" Miters
- Step-up Miters
- Peak / Valley Miters
- Pilaster Caps
- Radius Coping
- Arched Coping

For additional accessory requirements, attach sketches or call manufacturer for assistance.

Polyglass USA, Inc.

1111 W. Newport Center Dr. Deerfield Beach, FL 33442 Customer Service: 800-222-9782 Technical Service: 866-794-9659 SHT# 2 of 2

DATE: 05/31/23

DRN BY: JJC

CKD BY: MM

DWG #: 45011-17234